



gM1L-800

1x1 IEEE 802.11 b/g High Power Mini PCI Radio Module

gM1L-800 is an IEEE 802.11b/g 800 MHz to 900 MHz Radio Module built over Vizmonet's innovative Built-to-CustomizeTM platform engineered for carrier class long range high data capacity applications.

With superior TX power efficient RF design, the product supports high TX Power offering best-in class EVM performance at higher modulation schemes. This facilitates to achieve long range without compromising data throughput.

With well-engineered RX Design, gM1L-800 offers ultralow receive sensitivity to achieve long range.

Backed by military grade technology, the product is ideal for deployment in harsh outdoor environment and available with plenty of options for customization to enable easy integration into OEM systems.



FEATURES

- IEEE 802.11b/g standards compliant operating in the frequency range 800 MHz to 900 MHz
- High TX Power of up to +27 dBm for lower data rates
- Atheros AR5414A-001 Chipset
- Mini PCI Type IIIA form factor 59.6 mm (L) x 65 mm (W)
- Support for Customization for OEM integration
- Operating Temperature range (-20 deg C to +70 deg C)

TECHNICAL SPECIFICATION

China at Infa	A4b ADE 44.4A 004				
Chipset Info	Atheros AR5414A-001				
Operating Frequency	800 MHz to 900 MHz				
Security	WPA,WPA2, 802.11i with AES-CCM & TKIP Encryption, 802.1x, 64/128/152bit WEP				
Data Rates	1Mbps to 11Mbps - 11b, 6Mbps to 54Mbps - 11g				
Channel Bandwidth	5 MHz/10 MHz/20 MHz/40 MHz				
RoHS Compliance	Compliant				
Operating System Support	Linux Open WRT and Ath5K driver				
INTERFACE SPECIFICATIONS					
Interface	PCI 32 bit,33 MHz, mini PCI Form Factor				
Operating Voltage	3.3V				
RF Antenna connector	SINGLE MMCX, VERTICAL				
PHYSICAL SPECIFICATIONS					
Mechanical Dimension (Assembled condition)	59.6 mm (L) x 65 mm (W) x 5.1 mm (H)				
Weight of the module without ESD Bag	22 g				
Weight of the Module with ESD Bag	24 g				
CUSTOM FEATURES					
MAC ID	74-E2-77-00 series				
PCI Sub Vendor ID	168C				
PCI Sub Device ID	121A				
TX Power offset	10 dB				
Frequency offset	TBD				
LABELS	MAC Label x1 pc on the Radio Module Model Label x pc with dual barcode on the ESD bag				
REGULATORY INFORMATION					
Regulatory Approvals	TBD				
PACKAGING INFORMATION					
100 Units per Carton Box	520 mm (L) x 240 mm (W) x 133 mm (H)				
ORDERING INFORMATION					
gM1L-800	Mini PCI Radio Module, 1x1 IEEE 802.11 b/g, 800 MHz, 27 dBm				

RADIO SPECIFICATION - RX

Receiver Maximum input level (10% PER)	> -10 dBm
Receive Chain Noise Figure	5.5 dB
Frequency Accuracy	Within + 15 PPM
Receiver Adjacent Channel Rejection (ACR)	
10 to 20 MHz, 10% PER 1 Mb	os > 35 dB
6 Mb	ps > 20 dB
Receiver Alternate Channel Rejection (ALCR)	
20 to 30 MHz, 10% PER 1 Mb	os > 45 dB
6 Mb	ps > 30 dB

RADIO SPECIFICATION - TX

Transmit Spectral mask	
11 MHz/20 MHz/30MHz Offset	> -20 dBr/> -28 dBr/> -40 dBr
RF Power control Step	0.5 dBm
Second Harmonic Spurious Emission	-30 dB
Third Harmonic Spurious Emission	-40 dB
Transmitter Spurious Emission	TBD

RADIO SPECIFICATION - TX/RX

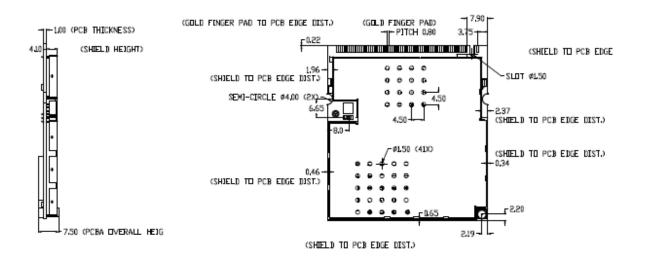
RADIO TX/RX PERFORMANCE, 20 MHz BW									
	DATA RATE	MODULATION	TX POWER <u>+</u> 1 dBm	TX CURRENT (A) AT 3.3V ± 0.1A	RX SENSITIVITY <u>+</u> 2 dBm	RX CURRENT(A) AT 3.3V <u>+</u> 0.1A			
	6 Mbps	BPSK	27	1.0	-92	0.38			
50	9 Mbps	BPSK	27	1.0	-91	0.38			
11 8	12 Mbps	QPSK	27	1.0	-91	0.38			
1	18 Mbps	QPSK	27	1.0	-88	0.38			
	24 Mbps	16QAM	27	1.0	-84	0.38			
	36 Mbps	16QAM	24	0.9	-81	0.38			
	48 Mbps	64QAM	23	0.8	-75	0.38			
	54 Mbps	64QAM	21	0.7	-72	0.38			
11 b	1 Mbps	BPSK	27	1.0	-95	0.38			
	2 Mbps	QPSK	27	1.0	-93	0.38			
	5.5 Mbps	ССК	27	1.0	-91	0.38			
	11 Mbps	ССК	27	1.0	-90	0.38			

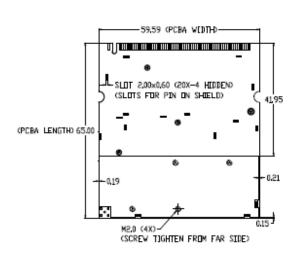
For RX Sensitivity for 40 MHz Channel BW, Add +3 dB to 20 MHz BW For RX Sensitivity for 10 MHz Channel BW, Add -3 dB to 20 MHz BW For RX Sensitivity for 5 MHz Channel BW, Add -6 dB to 20 MHz BW

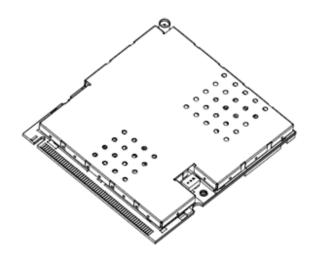
MECHANICAL DIMENSIONS

Note:

Standard version is supplied without heatsink. However the below picture is shown as a reference with optional Heat sink







Disclaimer

The information in this document is being provided in connection with Vizmonet products,

which are subject to continuous developments and improvements. While every effort is

made to ensure that the information contained in this document is correct and accurate at

the time of this printing, Vizmonet makes no representations or warranties with respect to

the accuracy of the information and is not liable for errors or mistakes that may arise.

However, Vizmonet reserves the right to make changes to specifications and product

descriptions at any time without notice. Vizmonet does not assume any responsibility for

the use of the described product; neither does it convey any license under its patent rights,

or the rights of others. Vizmonet products are not intended, authorized, or warranted for

use as components in applications intended to support or sustain life.

Trademarks

Built-to-Customize TM is a trademark of Vizmonet. It represents the wide range of high

Performance radio modules that are tailored made to meet OEM Customer's requirements.

All other trademarks, registered trademarks and product names are the sole property of

their respective owners.

© 2016, Vizmonet. All rights reserved.

Contact Information

Web site: https://vizmonet.com

Email: enquiry@vizmonet.com

Address:

Vizmonet Pte Ltd

21, Woodlands Close

#03-01, Primz Biz Hub

Singapore 737 854